MASWSS0143



3 Watt Cellular T/R and Antenna Changeover Switch DC - 3.0 GHz

Rev. V4

Features

- Low Insertion Loss: < 0.4 dB @ 1900 MHz
- Low Current Consumption: <20 µA @ +5V
- High Intercept Point: 58 dBm @ 1 GHz
- Positive or Negative Voltage Control
- CDMA, W-CDMA, TDMA, GSM, PCS and DCS
- Lead-Free Plastic SOT-26 Package
- 100% Matte Tin Plating over Copper
- Halogen-Free "Green" Mold Compound
- 260°C Reflow Compatible
- RoHS* Compliant Version of SW-425

Description

M/A-COM's MASWSS0143 is a GaAs monolithic switch in a lead-free, SOT-26 surface mount plastic package. The MASWSS0143 is ideally suited for applications where very low power consumption, low intermodulation products and very small size are required.

Typical applications include internal / external antenna select switch for portable telephones and data radios. In addition because of its low loss, good isolation, and inherent speed, the MASWSS0143 can be used as a conventional T/R switch or as an antenna diversity switch.

The MASWSS0143 can be used in power applications up to 3 watts in systems such as cellular PCS, CDMA, W-CDMA, TDMA, GSM and other analog / digital wireless communications systems.

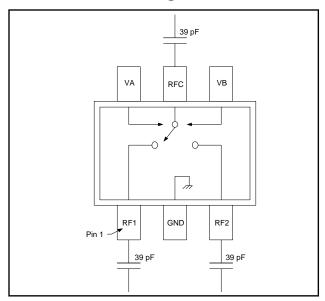
The MASWSS0143 is fabricated using a 0.5 micron gate length GaAs PHEMT process. The process features full chip passivation for increased performance and reliability.

Ordering Information ¹

Part Number	Package
MASWSS0143	Bulk Packaging
MASWSS0143TR	1000 piece reel
MASWSS0143TR-3000	3000 piece reel

1. Reference Application Note M513 for reel size information.

Functional Block Diagram



Pin Configuration

Pin No.	Function	Description		
1	RF1	RF In/Out		
2	GND	RF Ground		
3	RF2	RF In/Out		
4	VB	Voltage Control B		
5	RFC	RF Common		
6	VA	Voltage Control A		

Absolute Maximum Ratings ^{2,3}

Parameter	Absolute Maximum
Input Power (1 GHz) 5 V Control	+36 dBm
Operating Temperature	-40°C to +85°C
Storage Temperature	-65°C to +150°C

- Exceeding any one or combination of these limits may cause permanent damage to this device.
- M/A-COM does not recommend sustained operation near these survivability limits.

* Restrictions on Hazardous Substances, European Union Directive 2002/95/EC.

Europe Tel: 44.1908.574.200 / Fax: 44.1908.574.300

Asia/Pacific Tel: 81.44.844.8296 / Fax: 81.44.844.8298 Visit www.macomtech.com for additional data sheets and product information.



3 Watt Cellular T/R and Antenna Changeover Switch DC - 3.0 GHz

Rev. V4

Electrical Specifications: $T_A = 25$ °C, $V_{CTL} = 0/5$ V, Pin = 30 dBm, $Z_0 = 50 \Omega^4$

Parameters	Test Conditions	Units	Min.	Тур.	Max.
Insertion Loss	DC - 1 GHz 1 - 2 GHz 2 - 3 GHz	dB dB dB		0.35 0.40 0.65	0.50 —
Isolation	DC - 1 GHz 1 - 2 GHz 2 - 3 GHz	dB dB dB	18 — —	22 16 11	_ _ _ _
VSWR	DC - 3 GHz	Ratio	_	1.2:1	_
P1dB	1 GHz	dBm	_	36	_
IP2	2-Tone, 5 MHz Spacing, 1 GHz Pin = +10 dBm / Tone	dBm	_	110	_
IP3	2-Tone, 5 MHz Spacing, 1 GHz Pin = +10 dBm / Tone	dBm	_	58	_
2nd Harmonics	Pin = +30 dBm, $f_0 = 1$ GHz	dBc	_	-78	_
3rd Harmonics	$Pin = +30 \text{ dBm}, f_0 = 1 \text{ GHz}$	dBc	_	-82	-70
Trise, Tfall	10% to 90% RF, 90% to 10% RF	nS	_	60	_
Ton, Toff	50% control to 90% RF, 50% control to 10% RF	nS	_	20	_
Transients		mV	_	20	_
Control Current	V _{CTL} = 5 V	μА	_	5	20

^{4.} For positive voltage control, external DC blocking capacitors are required on all RF ports.

Truth Table 5,6

Control A	Control B	RFC - RF1	RFC - RF2
0	1	Off	On
1	0	On	Off

^{5.} Differential voltage, V (state 1) - V (state 0), must be +2.5 V minimum and must not exceed 8 V.

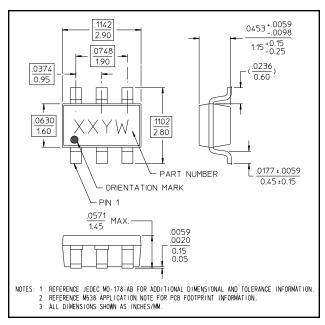
Handling Procedures

Please observe the following precautions to avoid damage:

Static Sensitivity

Gallium Arsenide Integrated Circuits are sensitive to electrostatic discharge (ESD) and can be damaged by static electricity. Proper ESD control techniques should be used when handling these devices.

Lead-Free SOT-26[†]



[†] Reference Application Note M538 for lead-free solder reflow recommendations.

- North America Tel: 800.366.2266 / Fax: 978.366.2266 Europe Tel: 44.1908.574.200 / Fax: 44.1908.574.300
- Asia/Pacific Tel: 81.44.844.8296 / Fax: 81.44.844.8298 Visit www.macomtech.com for additional data sheets and product information.

ADVANCED: Data Sheets contain information regarding a product M/A-COM Technology Solutions is considering for development. Performance is based on target specifications, simulated results, and/or prototype measurements. Commitment to develop is not guaranteed. **PRELIMINARY:** Data Sheets contain information regarding a product M/A-COM Technology Solutions has under development. Performance is based on engineering tests. Specifications are typical. Mechanical outline has been fixed. Engineering samples and/or test data may be available. Commitment to produce in volume is not guaranteed.

^{6.} 0 = -8 V to 0 V, 1 = -5.5 V to 8.0 V

MASWSS0143

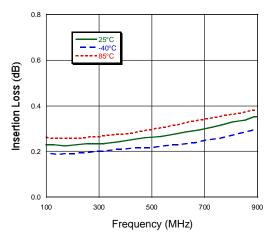


3 Watt Cellular T/R and Antenna Changeover Switch DC - 3.0 GHz

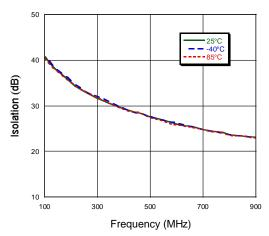
Rev. V4

Typical Performance Curves

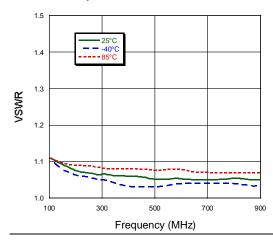
Insertion Loss, 1000 pF



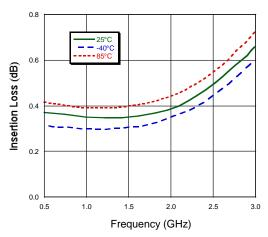
Isolation, 1000 pF



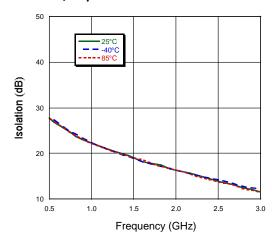
VSWR, 1000 pF



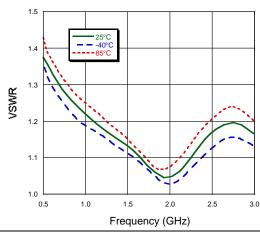
Insertion Loss, 39 pF



Isolation, 39 pF



VSWR, 39 pF



- ADVANCED: Data Sheets contain information regarding a product M/A-COM Technology Solutions is considering for development. Performance is based on target specifications, simulated results, and/or prototype measurements. Commitment to develop is not guaranteed.

 PRELIMINARY: Data Sheets contain information regarding a product M/A-COM Technology
- PRELIMINARY: Data Sheets contain information regarding a product M/A-COM Technology Solutions has under development. Performance is based on engineering tests. Specifications are typical. Mechanical outline has been fixed. Engineering samples and/or test data may be available. Commitment to produce in volume is not guaranteed.
- North America Tel: 800.366.2266 / Fax: 978.366.2266
- Europe Tel: 44.1908.574.200 / Fax: 44.1908.574.300
- Asia/Pacific Tel: 81.44.844.8296 / Fax: 81.44.844.8298
 Visit www.macomtech.com for additional data sheets and product information.

M/A-COM Technology Solutions Inc. and its affiliates reserve the right to make changes to the product(s) or information contained herein without notice.